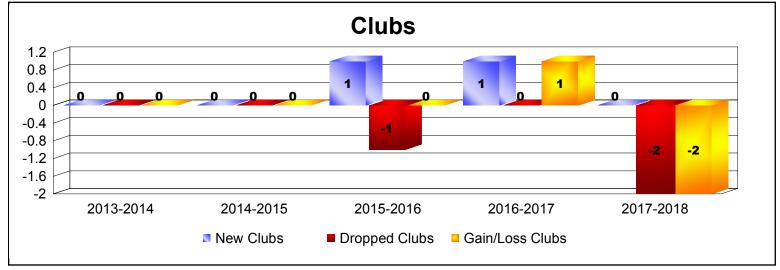
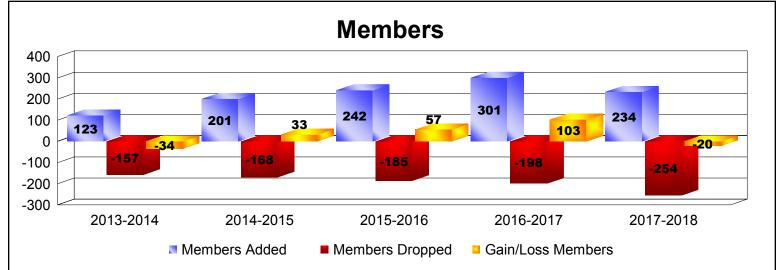
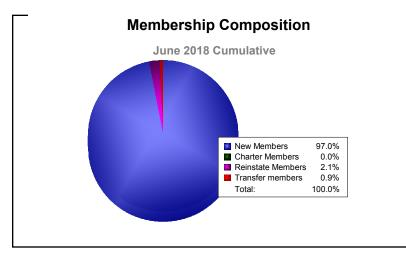
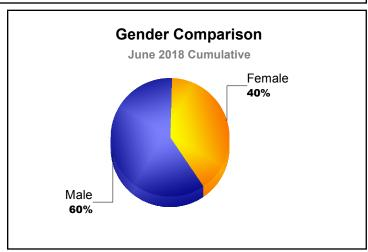
District LB 1 As of June 2018 Cumulative

Year	New Clubs	Dropped Clubs	Gain/ Loss Clubs	New Members	Charter Members	Reinstate Members	Transfer Members	Total Member Added	Total Members Dropped	Gain/ Loss Members
2013-2014	0	0	0	119	0	4	0	123	-157	-34
2014-2015	0	0	0	194	0	0	7	201	-168	33
2015-2016	1	-1	0	188	39	11	4	242	-185	57
2016-2017	1	0	1	246	35	12	8	301	-198	103
2017-2018	0	-2	-2	227	0	5	2	234	-254	-20
Average	0	-1	0	195	15	6	4	220	-192	28









MBR0065 Page 1 of 1 8/27/2018 9:27:47AM